

Index of C	X
Chemical Tanks	
Safety Products	3
Drums & Buckets	7
Pallets Page 1997 Page 199	9
Pallet Bins	9
Rectangular Tanks	11
Rectangular Trays	13
Trolleys	13
Laundry Products	15
Marina Products	15
Floatation Systems	16
Hoppers	17
Waste Products	18
Transporter Tanks	
Infrastructure	19
Water Tanks	
Underground Tanks	
Rural Products Retail Garden	
Custom Mouldings	
Moulding Process	
Mold-in Graphics™	
Standard Colour Range	
Chemical Resistance	
Materials Specifications	
Terms & Conditions	

Chemical Tanks

Chemmasta Chemical Tanks



Photograph courtesy of Visy Pulp and Paper Pty.Ltd Tumut mill

mer	

Code	Product	Volume	Diameter	Height
CT1605	Closed Head Drum	110Lt	495mm	675 <i>mm</i>
CT1647	Nesting Drum	120Lt	540 mm	710 <i>mm</i>
CT1648	Nesting Drum	218Lt	630mm	920 mm
CT1606	Closed Head Drum	218Lt	600 mm	865 mm
CT1607	Closed Head Drum	260Lt	590 mm	1040 mm
CT1264	Chemical Tank	400Lt	950 mm	845mm
CT1272	Chemical Tank	550Lt	950 mm	1145mm
CT1276	Chemical Tank	690Lt	950 mm	1340 mm
CT1280	Chemical Tank	900Lt	950 mm	1350 mm
CT1427	Chemical Tank	1100Lt	1060 mm	1720mm
CT1423	Chemical Tank	1280Lt	1100mm	1680 mm
CT1425	Chemical Tank	1950Lt	1300 mm	1870 mm
CT1428	Chemical Tank	3200Lt	1580mm	2010mm
CT1412	Chemical Tank Squat	4400 Lt	2160mm	1500 mm
CT1413	Chemical Tank	4400Lt	1830 <i>mm</i>	1950 mm
CT1415	Chemical Tank Squat	5800 Lt	2450mm	1570mm
CT1414	Chemical Tank	5500Lt	1900 mm	2400 mm
CT1402	Chemical Tank Squat	9800 Lt	3100mm	1640mm
CT1403	Chemical Tank	11800Lt	2600mm	2650 mm
CT1404	Chemical Tank	16000Lt	2960 mm	2750 mm
CT1407	Chemical Tank	22600Lt	3630 <i>mm</i>	2500 mm
CT1405	Chemical Tank	24700Lt	3670mm	2750 mm
CT1406	Chemical Tank	26600Lt	3650mm	3100 mm
CT1408	Chemical Tank	34600Lt	4560mm	2560 mm
CT1410	Chemical Tank	44500Lt	4560mm	3100 mm

^{*} All dimensions are nominal, for precise dimensions a detailed drawing should be requested

Features

Linpac Rotational Mouldings manufacture an extensive range of free standing liquid Storage and Chemical Tanks to suit most situations.

Made from chemical resistant, food grade, medium density, linear polyethylene our tanks are capable of handling product up to a specific gravity of 1.6 and an operational temperature range from -18 degrees to + 65 degrees Celsius.

The cylindrical designs have capacities ranging from 110 litres to 44,500 litres while offering both structural integrity and seamless one piece construction.

Our industrial tanks are moulded in either Natural or Black UV stabilised material allowing for both indoor and external applications. The lighter natural colour offers the additional feature of being able to identify the liquid level through the tank wall.

Customised Tanks

Linpac also offer the ability to customise your tank by presenting a range of compatible tank outlets, vents, anchoring points and access covers that can be positioned to suit your specific site requirements.

Our detailed chemical resistance chart will also assist in ensuring the right selection for your specific needs.

Manufactured from UV stabilised food grade polyethylene which complies with Australian Standard AS2070 and meets US Food and Drug Requirement 177-1520.

CHEMIMASTA



Chemical Tanks



Fittings



Threaded Access Lid



Ventilation Breather



Anchoring Brackets



Table D Flange with Backing Plate



Threaded Female Wall Fittings



Threaded Male Wall Fittings



Sight Glass with single isolation valve



Safety Products Protection range

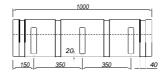
Downpipe Protector IN3000



This product is designed to prevent costly damage to downpipes and cars, whilst its flexible design suits both rectangular and circular downpipes. The adaptable low profile construction also provides optimal impact strength without intruding on available car parking space.

- Designed to protect your car as well as your downpipes
- Protects your downpipe from costly damage repairs
- · High tolerance to weathering
- Light weight
- · High visibility
- · Six Fastening points

Dimensions









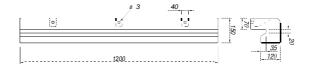
Column Protector IN3005



This innovative product is designed to reduce structural damage by reducing potential impact on 'I' beams as well as to protect your valuable equipment. The Column Protector is ideal for structures with high delivery or forklift movement, whilst the low profile construction provides optimal impact strength without reducing your available workspace.

- Reduces structural damage as well as damage to equipment
- Suitable for use with 200, 250 & 310 Universal Columns
- · Low profile reduces loss of space
- · High tolerance to weathering
- · Easily installed and maintained
- · High visibility

Dimensions



^{*} Dimensions are nominal, for precise dimensions a detailed drawing should be requested Note: All dimensions in millimetres



Speed Hump IN3975 - End Cap IN3976



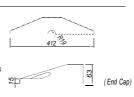
This cost effective alternative to concrete/steel speed humps is ideal for all high traffic areas. Constructed from UV stabilised LLDPE, its resistance to weathering and structural integrity provide excellent long-term load bearing capabilities, while the modular design makes installation easy.

- High tolerance to wear & weathering
- Modular system to suit any carriage ways
- Highly effective in controlling traffic speed
- · Coloured for high visibility
- End caps available

Dimensions



* Dimensions are nominal, for precise dimensions a detailed drawing should be requested Note: All dimensions in millimetres





Racking Protector IN3015

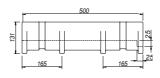


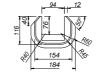
This product has been designed to reduce damage to your racking and equipment. Ideal for delivery zones or areas with high forklift movement, the innovative design combines excellent impact strength without compromising your storage space and can be moulded in a range of colours to suit your workplace.

- Easy installation and maintenance
- · No colour loss due to weathering
- Reduces damage to racking
- · Excellent impact strength
- Quick release fasteners
- High visibility



Dimensions





^{*} Dimensions are nominal, for precise dimensions a detailed drawing should be requested Note: All dimensions in millimetres

Corner Protector IN3010

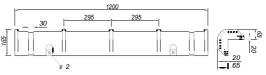


The Corner Protector has been designed to reduce damage to your walls or racking. Ideal for both delivery zones or areas with high forklift movement, the innovative design combines excellent impact strength without compromising your storage space. The Corner Protector can also be moulded in a range of colours to suit your workplace.

- Easy installation and maintenance
- · No colour loss due to weathering
- Reduces damage to corners or racking
- · Excellent impact strength
- · Fastening points
- High visibility



Dimensions



^{*} Dimensions are nominal, for precise dimensions a detailed drawing should be requested Note: All dimensions in millimetres

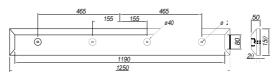
Fender Guard IN4610



Flexibility of design allows this innovative new product to be used for a variety of applications. The Fender Guard is made from UV stabilised LLDPE and cushions the impact of any number of objects including boats, cars and forklifts. This product is ideal for marinas, carparks and factories.

- Saves you money by avoiding costly repair jobs
- Ability to be used in a multitude of applications
- · Prevents structural damage
- Bright in colour
- Easily installed

Dimensions



* Dimensions are nominal, for precise dimensions a detailed drawing should be requested Note: All dimensions in millimetres



Safety Products Hazard prevention

Dividing Panel IN3600

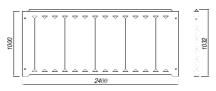


This product is designed specifically to reduce noise pollution. The Dividing Panel provides excellent noise reduction capabilities, outstanding anti-weathering properties and good impact resistance. The Dividing Panel has been tested by the CSIRO to AS/NZS 1276.1:1999, successfully passing with a 30 STC (Sound Transmission Class) rating.

- · Light weight construction
- Impact resistant
- · Interlinking system
- Reduces noise from freeways & factories etc
- Optional colours



Dimensions



Dimensions are nominal, for precise dimensions a detailed drawing should be requested Note: All dimensions in millimetres

Bunded Pallet MH1627



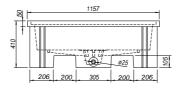
This portable bunded pallet is designed to contain spillage of both hazardous and non dangerous materials. With a holding capacity of 240 litres, the bunded pallet comes with a formed internal draining floor and a galvanized structural platform. A 50mm threaded drain plug is provided for easy drainage.

Grid Options

- · Galvanized Steel grating
- · Galvanized Steel expanded mesh
- · Two way forklift access



Dimensions



* Dimensions are nominal, for precise dimensions a detailed drawing should be requested Note: All dimensions in millimetres

Chemical Bunds



These portable secondary containment devices are made from chemical resistant polyethylene. Designed to be installed under other primary vessels or tanks and prevent spillages of dangerous chemicals. Their light weight enables them to be installed and relocated to where they are needed most.

Dimensions						
Code	Product	Capacity	Diameter	Height		
MH1622	Bund	1365Lt	1830mm	600 mm		
MH1623	Bund	1365Lt	2480mm	320 mm		
MH1625	Bund	3400Lt	2950mm	490 mm		

^{*} Dimensions are nominal, for precise dimensions a detailed drawing should be requested

Secure Step IN3020

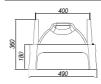


The new Linpac Secure Step has been designed to allow the user to reach higher places safely. With four way access the Secure Step offers a safe brightly coloured, work platform with large contrasting anti-slip pads on all contact surfaces. Nestable for easy storage, lightweight and with optional rubber feet, the Linpac Secure Step is a step ahead of the rest.

- Sturdy yet light weight construction
- Nestable for compact storage
- Optional rubber feet
- · Four way access
- Anti-slip pads
- High visibility

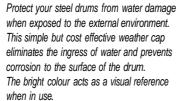


Dimensions



* Dimensions are nominal, for precise dimensions a detailed drawing should be requested Note: All dimensions in millimetres

Drum Lid MH1771



- Prevents corrosion & water damage
- No colour loss due to weathering
- Excellent impact strength
- High visibility







^{*} Dimensions are nominal, for precise dimensions a detailed drawing should be requested Note: All dimensions in millimetres


Wheel Stop IN3610



Moulded from UV stabilised tough polyethylene the Linpac wheel stop offers a strong robust approach to safety. Available in a range of colours this wheel stop can stand out or blend into its surroundings. Easy to install and maintain this wheel stop has been designed to suit most vehicles.

- · High visibility
- Easy to install and maintain
- · High tolerance to weathering
- Designed to suit all vehicle types
- Can be moulded to suit your colour scheme or to blend into the surrounding environment

Dimensions









Drums & Buckets

Calibrated Bucket & Industrial Drum

There is no other bucket like it, the 25 litre calibrated bucket with optional lid comes complete with a polished 6mm stainless steel handle. This strong safety bucket is suitable from the farm to the factory.

The 60 litre Industrial transport Drum offers the ability to store product in the most economical way. This robust cylinder is designed to be mounted on its side under the deck of most trailers. The large fill port and quick action 20mm drain tap allows easy decanting of the contents when mounted on its side. Made from food grade polyethylene, this container is ideal in storing and transporting water and chemicals. Available in a range of standard colours.



125Lt Closed Head Drums on two Bunded Pallets

Dimensions Code Product Diameter Height Volume MH1640 40Lt Nesting Drum 430 mm 460 mm 40Lt MH1641 40Lt Nesting Drum Lid 435mm 40 mm MH1643 58Lt Nesting Drum 490 mm 450 mm 58Lt MH1644 58Lt Nesting Drum Lid 510mm 45mm MH1647 115Lt Nesting Drum 540 mm 710 mm 115Lt MH1649 115Lt Nesting Drum Lid 545 mm 45mm MH1648 215Lt Nesting Drum 630 mm 920 mm 215Lt MH1653 215Lt Nesting Drum Lid 635mm 45mm MH1605 125Lt Closed Head Drum 495mm 125Lt 675 mm MH1606 235Lt Closed Head Drum 235Lt 600 mm 865 mm MH1607 265Lt Closed Head Drum 590 mm 1040 mm 265Lt IN3829 60Lt Transport Drum 385 mm 590 mm 60Lt 25Lt Calibrated Bucket MH1600 315mm 375 mm 25Lt MH1601 25Lt Calibrated Bucket Lid 320 mm 40 mm TA1264 950mm 450Lt Circular Tank 845 mm 450Lt TA1268 5901 t Circular Tank 950 mm 1045mm 5901 t TA1272 680Lt Circular Tank 950 mm 1145mm 680Lt TA1276 800Lt Circular Tank 950 mm 1345mm 800Lt

Closed Head Drums

Linpac offer a range of closed head drums for the storage of liquids and powders. Designed to offer clear smooth internal walls with 150mm sealable screw lid, these containers offer strength, easy access and calibrated level indicators. These products are moulded with food grade polyethylene and are available in Blue or Natural. The moulded in 20mm (3/4" BSP) outlet allows for optional discharge.



125Lt Closed Head Drum. MH1605



235Lt Closed Head Drum MH1606



265Lt Closed Head Drum MH1607

^{*} All dimensions are nominal, for precise dimensions a detailed drawing should be requested

Drums & Buckets

Tapered Drums

Designed to be nested when empty, these space saving robust containers range in sizes from 40 to 215 litres with optional lids and handles. They are ideal for both liquid and powder storage with easy access for dispensing. Available in Black and Natural as stock items, special colours available on request.

Circular Tanks

Designed to allow easy access with a large full size removable lid, this range of medium sized tanks is used as general storage tanks. They can be customised to suit your specific needs with a large range of tanks and outlets available.



40Lt Nesting Drum MH1640



215Lt Nesting Drum/Lid MH1648/1653



450Lt Circular Tank TA1264



58Lt Nesting Drum. MH1643



25Lt Calibrated Bucket/Lid MH1600/1601



680Lt Circular Tank TA1272



115Lt Nesting Drum W/Lid MH1647/1649



60Lt Transport Drum IN3829



800Lt Circular Tank TA1276

Pallets & Pallet Bins



Flat Top Pallet Raised Edge MH1673



Poly Box MH1705



1500Lt Pallet Bin Lid MH1691 to suit MH1690

Insulated Bins

The 1000 litre and 1500 litre insulated Bins are designed to improve the overall performance in comparison to conventional cooler bins. The smooth inner walls and flat floor ensure valuable cargo is not bruised or distorted while making them easy to clean. The insulated walls and base ensure a totally integrated structure offering wall strength and the ability to be stacked two high.

Linpac Insulated Bins are made from food grade polyethylene and are UV stabilised for long term performance in the tough Australian climate. Available with optional mould in corporate identification, numbering and a range of colours.



Flat Top Pallet MH1672



1500Lt Pallet Bin MH1690



1000Lt Pallet Bin Lid MH1631 to suit MH1630



1500Lt Insulated Bin-Lid MH1750 - MH1752

Pallet Bins



Bunded Pallet MH1627



1000Lt Pallet Bin MH1630



Foldable Pallet Bin MH1637



1000Lt Insulated Bin-Lid MH1629 - MH1628

Pallets & Pallet Bin Features

The Flat Top Pallet & Raised Edge Pallet are rotationally moulded to the Australian pallet size of 1165 x 1165mm and offers 4-way access. The clean lines ensure hygienic application while offering tough performance.

The Bunded Pallet has been designed to contain spillage of hazardous and non-hazardous materials. This robust product has a 240 Litre containment capacity combined with a channelled sump and release bung for easy drainage. This unit also has two way forklift entry and can stack up to ten high for transport or storage.

The Poly Box has been designed to carry solid material and with forklift entry is easy to both tip and transport. The multifunctional split door also allows greater flexibility of applications.

The 1500Lt Pallet Bin has a steel reinforced lip for added strength & rotatable forklift entry. The Pallet Bin is made from Food Grade Polyethylene and can stack for transport or nest two high.

The 1000Lt Pallet Bin is made from Food Grade Polyethylene and can be stacked up to four high with forklift entry making storage or transport easy.

The Foldable Pallet Bin is perfect for the storage and transport of a wide range of materials, from automotive components to raw materials. Quick release clips allow the product to be easily folded to a height of 310mm for transport & storage. Two way fork lift entry also allows ease of transport for large or small product volumes.



D'	
I IIMA	nsions
סוווס	1 101UI 13

Code	Product	Volume	Capacity	Width	Length	Height
MH1673	Pallet	-	500 Kg	1165 mm	1165mm	150mm
MH1672	Pallet	-	500 Kg	1165 mm	1165mm	150mm
MH1627	Bunded Pallet	240Lt	210Kg	1157 mm	1157mm	410mm
MH1705	Poly Box	865Lt	1400Kg	1170 mm	1215mm	965mm
MH1690	Pallet Bin	1500Lt	1500Kg	1155 mm	1330 mm	1395 mm
MH1691	Pallet Bin Lid	-	-	1180 mm	1350 mm	60 mm
MH1630	Pallet Bin	1000Lt	1500Kg	1100 mm	1100 mm	1150 mm
MH1631	Pallet Bin Lid	-	-	1230 mm	1230 mm	85mm
MH1637	Foldable Bin	850Lt	1000Kg	1120mm	1140mm	840mm
MH1750	Insulated Bin	1500Lt	1500 Kg	1160 mm	2150mm	893mm
MH1752	Insulated Lid	-	-	1160 mm	2150mm	50 mm
MH1629	Insulated Bin	1000Lt	1000 Kg	1170 mm	1170mm	1110mm
MH1628	Insulated Lid	-	-	1170mm	1170mm	50 mm

^{*} All dimensions are nominal, for precise dimensions a detailed drawing should be requested

Rectangular Tanks & Containers

Product Features

Versatile in both size and shape this extensive range of rectangular containers can solve all your storage problems. These straight wall containers with robust top flanges are suitable for products ranging from food items to general materials and even chemical applications. Moulded in tough polyethylene these storage tanks also have the options of trolley bases for easy relocation and lids for that extra protection of their contents. With capacities ranging from 140 litres to 1380 litres these tanks will cover your needs. A range of colours are available. Trolley options are shown on page 13.



455Lt Rectangular Tank and B Type Trolley 20ST0003

Dimensions					
Code	Product	Volume	Length	Width	Height
TA1209	Rectangular Tank	140Lt	675mm	445mm	545 mm
TA1208	Square Tank	165Lt	610 mm	610mm	465 mm
TA1213	Rectangular Tank	170Lt	660mm	420 mm	725 mm
MH1665	Square Tank	210Lt	670 mm	670 mm	590 mm
TA1216	Rectangular Tank	250Lt	1020 mm	510mm	535 mm
TA1220†	Rectangular Tank	300 Lt	890 mm	590 mm	585 mm
TA1221	Rectangular Tank	310Lt	610 mm	610mm	875 mm
TA1224	Rectangular Tank	455Lt	1230 mm	610mm	650 mm
TA1233	Rectangular Tank	600Lt	1550mm	650mm	610mm
TA1229	Rectangular Tank	690Lt	1240mm	625mm	985mm
TA1238	Rectangular Tank	990Lt	1885mm	680mm	860 mm
TA1240	Rectangular Tank	1220Lt	1830 mm	810mm	840 mm
TA1244	Rectangular Tank	1380Lt	1905mm	920 mm	805mm
TA1217	Rectangular Lid	-	1150 mm	630 mm	45mm
MH1666	Square Lid	-	670mm	670 mm	50 mm
TA1210	Rectangular Lid	-	735 mm	735 mm	40 mm
TA1225	Rectangular Lid	-	1390 mm	740 mm	40 mm

[†] Product not shown * All dimensions are nominal, for precise dimensions a detailed drawing should be requested



140Lt Rectangular Tank TA1209



250Lt Rectangular Tank TA1216



690Lt Rectangular Tank TA1229



Lid for TA1216 TA1217

Rectangular Tanks



165Lt Square Tank TA1208



170Lt Rectangular Tank TA1213



210Lt Mobile Food Bin MH1665



310Lt Rectangular Tank TA1221



455Lt Rectangular Tank TA1224



600Lt Rectangular Tank TA1233



990Lt Rectangular Tank TA1238



1220Lt Rectangular Tank TA1240



1380Lt Rectangular Tank TA1244



210Lt Mobile Food Bin Lid MH1666



Lid for TA1208 & TA1221 TA1210



Lid for TA1224 & TA1229 TA1225

Rectangular Trays

Product Features

From produce to parts, fish to fruit, these strong, food grade storage trays are designed for strength and built to last. With smooth internal surfaces the Linpac rotational moulded trays offer the performance and ability to be easily cleaned, a necessity in today's processing plants. The large 120 litre tray can be stacked and nested for added savings in storage and transport.

Dimensions						
Product	Code	Width	Length	Height	Volume	
50Lt Tray	MH1620	550 mm	800 mm	120mm	50Lt	
95Lt Tray	MH1621	800 mm	1050 mm	120mm	95Lt	
120Lt Tray	MH1659	540 mm	1160mm	200mm	120Lt	

^{*} All dimensions are nominal, for precise dimensions a detailed drawing should be requested



50Lt Rectangular Tray MH1620



95Lt Rectangular Tray MH1621





120Lt Rectangular Tray MH1659

Trolleys

Roll Dolly Features

The Linpac Roll Dolly has been designed specifically for the Australian market. Designed for easy movement of product in the supermarket industry these dollies can be applied to any industry. The removable handle offers efficient storage of the base which can be stored with or without product. The dollies are also stackable when not in use. The hygienic smooth design allows for easy cleaning.

A recent addition to the range is the roll cage dolly. Offering all the features of the standard unit, the cage has been added to give greater stability for unfriendly loads. The side panels can be removed for easy access and improved storage. Linpac dollies take the load from production to the store.

Dimensions					
Code	Product	Capacity	Length	Width	Height
MH1510	Caged Roll Dolly	400 Kg	820 mm	770 mm	1700 mm
MH1680	Roll Dolly	400 Kg	770 mm	580 mm	260mm
MH1678	Flat Top Dolly	400 Kg	770 mm	580 mm	240mm
MH1681	Dolly Handle	-	930 mm	370 mm	-
MH1665	Mobile Food Bin	210Kg	670mm	670 mm	592 mm
MH1772	Drum Dolly	200 Kg	620 mm	620 mm	210mm

^{*} All dimensions are nominal, for precise dimensions a detailed drawing should be requested



Caged Dolly-Handle MH1510 - MH1681

Trolleys

Dimensions						
Code	Type B Trolley	Height	Code	Type C Trolley	Height	
20ST0001	To suit MH1665	790 mm	20ST0007	To suit TA1213	800mm	
20ST0005	To suit TA1209	645mm	20ST0003	To suit TA1224	750 mm	
20ST0004	To suit TA1208	615mm	20ST0011	To suit TA1229	1085mm	
20ST0004	To suit TA1221	1025 mm	20ST0013	To suit TA1233	760 mm	
20ST0006	To suit TA1213	800mm	20ST0015	To suit TA1238	990 mm	
20ST0020	To suit TA1216	645mm	20ST0017	To suit TA1240	990 mm	
20ST0010	To suit TA1224	750mm	20ST0018	To suit TA1244	955mm	
20ST0010	To suit TA1229	1085 mm				
20ST0012	To suit TA1233	760 mm				
20ST0014	To suit TA1238	990 mm				
20ST0016	To suit TA1240	990 mm				
20ST0019	To suit TA1244	955 mm				

^{*} All dimensions are nominal, for precise dimensions a detailed drawing should be requested

Trolley Features

The drum trolley is designed for the smaller range of circular drums with diameters up to 600mm. This castor based trolley can handle loads up to 200 kg.

The ability to move great loads of goods from one station to another safely offers savings in both time and effort. The zinc plated heavy duty Linpac trolley system is designed to suit our extensive range of rectangular tanks.

The heavy duty trolley comes standard with 2 x fixed and 2 x swivel 100mm diameter grey non-marking castors. The full support trolley offering additional side wall support, comes standard with 2 x fixed and 2 x swivel 100mm grey non-marking wheels and optional rubber corner protectors.

The mobile food bin trolley has been specifically designed for the storage and movement of food product. Often seen in use under work benches to hold scrap or off cuts. This versatile container has an optional lid and is supported by the zinc plated heavy duty chassis with 4 x 100mm nylon swivel castors.



Flat Top Dolly-Handle MH1678 - MH1681



Roll Dolly-Handle MH1680 - MH1681



Drum Dolly MH1772



Type B Tank Trolley 20ST0010



Type C Tank Trolley 20ST0003



Mobile Food Bin Trolley 20ST0001

Laundry Products

Product Features

The Linpac Laundry trolley has been designed to suit the delivery and collection of linen in hospitals, motels, resorts and other facilities. Complete with a removable coated shelf and 2 x fixed and 2 x swivel 100mm non marking brake castors, the linen trolley can be easily cleaned, handled and has an optional fabric cover.

Dimensions Code Product Length Width Height MH2027 Laundry Trolley 1160mm 645mm 1525mm

Fittings



 Reinforced plastic coated shelving



• Durable cover





 Non marking brake Castor wheels



Handle



Laundry Trolley MH2027

Marina Products

Product Features

Linpac manufacture a range of marina products to suit both commercial and domestic applications. The polyethylene modular floats are designed to be mounted to either a galvanised steel or aluminium framework that is then covered by the decking. The fully enclosed UV stabilised polyethylene floats have the option of being filled with either polyurethane or polystyrene foam for positive displacement.

The FL3023 pontoon float has the upper surface recessed to allow access for the various services that may be required. The FL3000 and FL3001 Marine floats utilises a flat top deck for easy mounting and full upper support. The polyethylene top deck surface has been tested and certified by the CSIR0 to comply with the requirements for walkway surfaces and offers a high slip resistant surface. The deck is available in a range of colours and is designed to suit the pontoon style FL3023. Other components available include a moulded fender, pile cones and a moulded service pillar and light.

Dimensions						
Code	Product	Length	Width	Height	Capacity	
FL3050	Pontoon Deck	1200 mm	600 mm	-	-	
FL3023	Pontoon Float	1300 mm	1080 mm	600 mm	725Lt	
FL3000	Marine Float	1220 <i>mm</i>	910mm	560 mm	620Lt	
FL3001	Marine Float	1220 <i>mm</i>	910mm	635 mm	730Lt	
MA3303	Boat Fender	600 mm	150 dia	-	-	

^{*} All dimensions are nominal, for precise dimensions a detailed drawing should be requested



Pontoon Decking & Pontoon Float FL3050 - FL3023



Boat Fender MA3303

^{*} All dimensions are nominal, for precise dimensions a detailed drawing should be requested

Floatation Systems

Product Features

At Linpac we understand the importance of keeping things afloat. With a range of collar, slurry, hose and pipe line floats, Linpac have the answer to all those sinking questions. Easy to install and made from chemical resistant, UV stabilised, tough rotationally moulded polyethylene, these floats are designed to suit the toughest marine environments.

The brightly coloured floats have the added security of being filled with polystyrene foam. From aquaculture to mining, dredging to laying cables and pipes, Linpac can support your needs with our vast experience and expansive product range.

As part of our comprehensive service, Linpac has the facilities to design and manufacture customised floatation systems to suit individual requirements. Please contact our sales staff for further inquires on 1300 366 685.



Dimensions					
Code	Product	Outer Dimensions	Capacity		
FL3004	Pipeline Collar 1200 mm I.D	2100 OD x 1300L	3015Lt		
FL3016	Pipeline Collar 925mm I.D	2100 OD x 1300L	3620Lt		
FL3034	Hose/Cable 40 mm I.D	460 OD x 508L	83Lt		
FL3009	Hose/Cable 50 mm I.D	460 OD x 508L	82 Lt		
FL3019	Power/Cable 90 mm 1.D	460 OD x 508L	81 Lt		
FL3033	Power/Cable 70/90mm I.D	460 OD x 508L	81 Lt		
FL3040	Hose Float 300/70/90 mm I.D	670 W x 770 D x 600L	145Lt		
FL3012	Hose Collar 100 mm I.D	460 OD x 508L	80Lt		
FL3013	Hose Collar 300 mm I.D	700 OD x 600L	180Lt		
FL3014	Hose Collar 400 mm I.D	840 OD x 800L	340Lt		
FL3032	Hose Collar 500 mm I.D	840 OD x 800L	280Lt		
FL3008	Hose Collar 570 mm I.D	1300 OD x 800L	850Lt		
FL3017	Hose Collar 750 mm I.D	1300 OD x 800L	700Lt		
FL3015	Hose Collar 810 mm I.D	1300 OD x 800L	640Lt		
FL3020	Slurry Collar 190 mm I.D	600 OD x 1100L	270Lt		
FL3021	Slurry Collar 250 mm I.D	600 OD x 1100L	250Lt		
FL3018	Slurry Collar 300 mm I.D	600 OD x 1100L	245Lt		
FL3028	Pipeline Float	500 OD x 2700 L	530Lt		
FL3029	Pipeline Float Saddle Small	-	-		
FL3030	Pipeline Float Saddle Large	-	-		





250mm Slurry Collar Float FL3021



750mm Hose Collar Float FL3017



300/70/90mm Hose Float FL3040



Pipe Line Float FL3028

Hoppers

Product Features

Linpac storage hoppers are available in several shapes and sizes. Designed for both liquid and powders these conical based hoppers are supported in a hot dipped galvanized frame that can be tailored to suit your particular requirements with a variety of outlet configurations ranging from 50mm diameter to 200mm diameter, ball valves to slide valves with both horizontal and vertical discharges. The 450mm lid opening allows for easy access. Frames are available in both stacking and standard non-stacking configurations.

Dimensions

Code	Product	Volume	Width	Height
MH1031	Hopper & Lid	230Lt	630 dia	1110mm
MH1722	Hopper 60°	1000Lt	1090 mm	1435 mm
MH1721	Hopper 60°	1600Lt	1090 mm	2035mm

^{*} All dimensions are nominal, for precise dimensions a detailed drawing should be requested

Frame Configurations

Linpac storage hoppers are available in several shapes and sizes. Designed for both liquid and powders these conical based hoppers are supported in a hot dipped galvanized frame.



1600Lt Heavy Duty Frame 20ST0052



1600Lt Light Weight Frame 20ST0051



230Lt Frame 20ST0050



230Lt Hopper & Lia MH1031



1000Lt Hopper 60° MH1722





1600Lt Hopper 60° MH1721

Waste Products

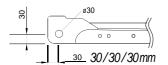
Product Features

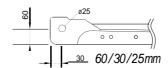
With over 20 years experience in the waste industry Linpac have developed a unique lid. Featuring a multiple position side insert, innovative hinge core, integrated finger grips and cross ribbed design. Linpac waste bin lids are also lightweight and UV stabilised for ease of use and durability.

Dimensio	ns					
Code	Туре	Length	Width	Height	Hinge position	Hole size
IN3859	3.0 Metre	1515mm	915mm	110mm	30/30/30 mm	30 mm
IN3884	3.0 Metre	1515mm	915mm	110mm	60/30/25 mm	25mm
IN3840	1.5 Metre	1050mm	915mm	110mm	30/30/30 mm	30 mm
IN3839	1.5 Metre	1050 mm	915mm	110mm	60/30/25mm	25mm

^{*} All dimensions are nominal, for precise dimensions a detailed drawing should be requested

Hinge Positions







3.0 Metre Bin Lid IN3859



Transporter Tanks

Product Features

Need to move liquids? Then Linpac transporter tanks will suit your needs. With forklift access, these food grade rotationally moulded transporter tanks can be strapped to the trailer or Ute (depending on load ratings) for easy relocation of that vital resource. Ideally used for fire fighting or irrigation the transporter tank can be removed from the base allowing for fast mounting and demounting.

Dimensio	ns						
Code	Volume	Length	Width	Height	Weight Empty	Weight Full	Base Weight
TT1464	-	1525 mm	1200 mm	40 mm	-	-	10Kg
TT1460	800Lt	1525 mm	1200 mm	800 mm	55Kg	860Kg	10Kg
TT1461	1100Lt	1525 mm	1200 mm	1070mm	70Kg	1200 Kg	10Kg

 $^{^{\}star}$ All dimensions are nominal, for precise dimensions a detailed drawing should be requested

Fittings



355mm Screw Cap



- Release Bung
- Calibration marks
- Removable Base



Transporter Tank Base TT1464



800Lt Transporter Tank TT1460



1100Lt Transporter Tank TT1461

Infrastructure Products

Injection Pits Features

Linpac now have available both injection and rotational moulded underground service pits. The injection moulded pits come in five sizes ranging from the P1 to the split P5 pit. All the injection pits are made from strong black, UV stabilised, high density polyethylene and all are Telstra Approved. The Pits come complete with heavy reinforced side wall panels that can both withstand backfill compaction and offer soil support around the pit to prevent subsidence. The pits can also be reduced in height for shallow installations by removing a section using the cutting guides, then securing with self drilling screws.

Rotational Pits Features

Linpac manufactures a comprehensive range of polyethylene service pits and lids designed for a range of cabling and Telecommunications applications. The unique design of the Linpac pits provide structura integrity with both rigid sidewall loading capability and exceptional keying into the surrounding soils. The vertical ribbing also offers an important increase in the top load strength of the pits. The built in cutting guides on all pits ensure fast transformations in overall pit height when the application requires a reduction in depth. Linpac pits have been designed, developed and approved in conjunction with the major Australian authorities in Telecommunications and Energy supply. Linpac pits are manufactured in accordance to ISO 9001-2000 standards.



Dimensions

Code	Product	Length	Width	Height	Lid Aperture
VP0151	P1 Injection Pit	515mm	235 mm	400 mm	475mm x 200mm
VP0152	P2 Injection Pit	660mm	285 mm	570 mm	620mm x 250mm
VP0153	P3 Injection Pit	780 mm	345 mm	630 mm	735mm x 300mm
VP0154	P4 Injection Pit	710mm	400 mm	830 mm	650mm x 350mm
VP0155	P5 Injection Split Pit	713mm	453mm	630 mm	653mm x 400mm
UG2001	LP1 Pit	515mm	235 mm	400 mm	475mm x 200mm
UG2002	LP2 Pit	660 mm	285 mm	570 mm	620mm x 250mm
UG2003	LP3 Pit	780 mm	345 mm	630 mm	735mm x 300mm
UG2004	LP4 Pit	710mm	400 mm	830 mm	650mm x 350mm
UG2005	LP5 Pit	710mm	455 mm	650 mm	650mm x 400mm
UG2006	LP6 Pit	1365 mm	550 mm	670mm	1315mm x 505mm
UG2007	LP7 Pit	1020 mm	550 mm	1130 mm	960mm x 500mm
UG2008	LP8 Pit	1365 mm	545 mm	895mm	1315mm x 505mm
UG2009	LP9 Pit	2040 mm	585 mm	900 mm	1980 mm x 505 mm

^{*} All dimensions are nominal, for precise dimensions a detailed drawing should be requested



Injection P1 Pit VP0151



LP1 Pit UG2001



LP6 Pit UG2006

Infrastructure Products

LP7 Pit UG2007



LP8 Pit UG2008

LP9 Pit UG2009

Infrastructure Accessories & Features

Product Features

The innovative P5 pit has the option to be disassembled for fast easy installations. Made in three sections the pit can be broken down to it's basic elements by simply unclipping the tabs and inserting a flat blade screwdriver between in the slot and twisting. The P5 also has the ability to reposition the base section for modified depth installations. Nestable for easy storage and transport, the injection moulded service pits offer high performance at low cost.

The large range of extension collars are provided for installations that require an increase in the depth of the connections. The Linpac rotationally moulded pits have been designed to allow for simple conduit entry at all positions around the perimeter and the medium density, UV stabilised polyethylene ensures simple machining of the surfaces.

All pits are designed to receive either steel or concrete lids, while the larger pits have the option of rotationally moulded pit lids. These moulded lockable lids have been independently tested for load capacity and anti slip by both the University of Queensland and CSIRO laboratories.



P5 Injection Split Pit VP0155

Dimensio	ons				
Code	Product	Length	Width	Height	Lid Aperture
VP0155	P5 Injection Split Pit	713mm	453mm	630mm	653mm x 400mm
UG2017	LP7 Collar	1020 mm	550 mm	280 mm	960mm x 500mm
UG2016	LP4 Collar	710mm	400 mm	225mm	650mm x 350mm
UG2010	LP5 Collar	710mm	455 mm	225mm	650mm x 400mm
UG2011	LP6 Collar	1365 mm	550 mm	280mm	1315mm x 505mm
UG2400	LP6 Lockable Lid	650 mm	500 mm	90 mm	-
UG2300	LP5 Lockable Lid	650 mm	400 mm	90 mm	-
UG2200	LP4 Lockable Lid	650 mm	350 mm	90 mm	-

^{*} All dimensions are nominal, for precise dimensions a detailed drawing should be requested



LP7 Collar UG2017



LP4 Collar UG2016



LP5 Collar UG2010



LP6 Collar UG2011



LP6 Lockable Lid UG2400



LP5 Lockable Lid UG2300



LP4 Lockable Lid UG2200

Electrical Products

Product Features


Linpac Rotational Mouldings have been supplying the electrical services industry with underground service pits for over 12 years. With a comprehensive range including the smaller LP1 to LP4 pits, round service pits, above ground pillars and cable entry ducts, Linpac offer the infrastructure solution to those buried connections. Linpac electrical pits offer performance and security at all times.

The electrical cable guard is moulded in UV stabilised black polyethylene. Designed to be overlapped with the moulded spigot at one end, these 1.5 metre sections can be buried or left exposed to the toughest climates in Australia. The contoured profile allows the cable guard to sit flat against telegraph poles and can be easily attached by the generous flange on either side.

Dimensio	ns				
Code	Product	Length	Width	Height	Lid Aperture
UG2029	URDIC65 Pillar	325mm	260 mm	625mm	-
UG2020	LV Service Pillar	344 mm	280 mm	460 mm	-
UG2024	Cable Entry Duct	1115mm	760 mm	670mm	-
UG2028	URDIB65 Base	400 mm	400 mm	300 mm	-
UG2022	Service Pit x 3 Holes	435 dia	435 dia	620mm	390 dia
UG2036	Lid "Telecommunications"	390 dia	390 dia	85mm	-
UG2023	Service Pit	435 dia	435 dia	620mm	390 dia
UG2040	Lid "Electricity"	390 dia	390 dia	85mm	-
CM0029	Cable Guard	1550 mm	230 mm	150 mm	-

^{*} All dimensions are nominal, for precise dimensions a detailed drawing should be requested

LV Service Pillar UG2020



Cable Entry Duci UG2024



Service Pit x 3 Holes-Lid UG2022 - UG2036 Service Pit-Lid UG2023 - UG2040



URDIC65 Pillar UG2029



URDIB65 Base UG2028



Cable Guard CM0029

Gas Products

Product Features

With the need to bury gas meters and valving connections Linpac Rotational Mouldings has developed in conjunction with the Energy Authorities a series of rotationally moulded gas regulator pits. The smaller G1 has recently been upgraded to the heavily structured unit shown with the ability to receive a range of lid options from the heavy duty reinforced resin moulded lockable lid to the lighter rotationally moulded lockable lid. Whatever your requirement, Linpac have the safe option for restricted access to the control or metering equipment.

Dimensio	ns				
Code	Product	Length	Width	Height	Lid Aperture
UG2033	G3 Pit	700 mm	550 mm	700 mm	650mm x 500mm
UG2032	G2 Pit	560 mm	460 mm	450 mm	510mm x 400mm
UG2031	G1 Pit	460 mm	400 mm	355 mm	420mm x 370mm
UG2030	G3 Collar	700 mm	550 mm	280mm	650mm x 500mm
UG2055	G3 Lid	650 mm	500 mm	90 mm	-
UG2037	G1 Lid	420 mm	370 mm	80 mm	-
UG2041	G1 Resin Lid "Gas"	420mm	370 mm	50 mm	-
UG2042	G2 Resin Lid "Gas"	510mm	400 mm	50 mm	-

^{*} All dimensions are nominal, for precise dimensions a detailed drawing should be requested

Optional Lids



G1 "Gas" Resin Lid UG2041



G2 "Gas" Resin Lid UG2042



G3 Pit UG2033



G2 Pit UG2032



G1 Pit UG2031



G3 Collar UG2030



G3 Lid UG2055



G1 Lid UG2037

Water Products

Product Features

Linpac have over the years developed an extensive range of pits suitable for the housing of control valves and meters. From the two legged round pit, water hydrant pit, rural water air valve pit, to the combined collar hydrant pit, Linpac offer the highest quality in underground products.

The strong reinforced dual skin lids are available in both the standard and snap lock varieties including embossed names such as "Hydrant", "Air Valve", "Valve" and "Sewer". The lids are also available in a range of colours that can assist in identifying the purpose of the equipment housed below.

Dimensions

Code	Product	Length	Width	Height	Lid Aperture
WA1520	Collared Hydrant Pit	610 dia	610 dia	420 mm	390 dia
WA1501	Hydrant Pit	435 dia	435 dia	420 mm	390 dia
WA1506	Flushing Box	585 mm	375mm	355 mm	545mm x 340mm
WA1504	Rural Valve Pit	435 dia	435 dia	745 mm	390 dia
WA1500	R430HV 2 Leg Pit	435 dia	435 dia	600 mm	390 dia
WA1522	Snap lock Lid "Valve"	390 dia	390 dia	85mm	-
WA1521	Snap lock Lid "Hydrant"	390 dia	390 dia	85mm	-
WA1502	Lid "Hydrant"	390 dia	390 dia	85 mm	-
WA1503	Lid "Sewer"	390 dia	390 dia	85mm	-
WA1510	Lid "Valve"	390 dia	390 dia	85 mm	-
WA1505	Lid "Air Valve"	390 dia	390 dia	85mm	-
WA1507	Lid "Water"	545 mm	340mm	50 mm	-

^{*} All dimensions are nominal, for precise dimensions a detailed drawing should be requested



Collared Hydrant Pit-Lid WA1520 - WA1521



Rural Valve Pit-Lid WA1504 - WA1522



Hydrant Pit-Lia WA1501 - WA1521



R430HV 2 Leg Pit-Lid WA1500 - WA1522

Optional Lids



Lid "Valve" WA1510

"Air Valve" WA1505 - "Hydrant" WA1502 - "Sewer" WA1503 Lids are also available in this style of Lid.



Snap Lock Lid "Valve" WA1522

The "Hydrant" WA1521 lid is also available in this style of Snap Lock Lid.



Flushing Box-Lid WA1506 - WA1507

The UV stabilised black, polyethylene flushing meter box comes with a security lid. The rotationally moulded lid offers an anti slip surface embossed with the word "WATER" and is secured with the use of a single corrosion resistant, rose head fastener.

Road Products

Product Features

Linpac offer underground pits that are specifically designed to suit cable installations for various Road Authorities. The 600mm service pit has been approved by Vic Roads (Approval No.96-H700-01). The smaller detector pits with optional slip resistant lockable lids, together with the reinforced J3 pits compliment this rugged market segment. The UV stabilised polyethylene pits exhibit good impact resistance and compressive strength while remaining easily machinable for those difficult connections.

Dimensions

Code	Product	Length	Width	Height	Lid Aperture
UG2080	VIC. Roads Pit	660 dia	660 dia	1045 mm	-
UG2081	Detector Pit	250 mm	250 mm	400 mm	220mm x 220mm
UG2082	Detector Pit Lockable	250 mm	250 mm	400 mm	220mm x 220mm
UG2083	Pit Lid	218 mm	218mm	50 mm	-
UG2084	Lockable Pit Lid	218 mm	218mm	50 mm	-
UG2086	J3 Pit	540 mm	315mm	530 mm	490mm x 235mm

^{*} All dimensions are nominal, for precise dimensions a detailed drawing should be requested



Detector Pit-Lid UG2081-UG2083



Detector Pit Lockable-Lid UG2082-UG2084



Vic. Roads Pit UG2080



J3 Pit UG2086

Rail Products

Product Features

From road to rail Linpac Rotational Mouldings have developed several specialised products for this challenging market. The single and larger double cabinet for signal bases offers strength, low cost and is light in weight compared to other conventional products. Made as a single wall hollow cored mouldings these cabinets are built to last.

The multi compartment cable tray is also made using this technology. Its light weight construction offers the required strength and long term performance but at a much lower cost. Designed to be laid end to end with overlapping joints the three compartment cable tray has a removable lid for cable installation and access.

The large 1000mm diameter railway pits, the 600mm diameter square to round pit and lid combination and the Platform pit have all been designed for the modern cable junction applications.



Railway Platform Pit UG2090

Rail Products

Dimensio	ns				
Code	Product	Length	Width	Height	Lid Aperture
UG2090	Platform Pit	1115mm	760 <i>mm</i>	670mm	1070mm x 715mm
UG2072	Cable Tray	2000mm	450mm	338mm	
UG2071	Cable Tray Lid	2000mm	450mm	70mm	-
UG2073	Signal Base Single	1425mm	1165mm	530mm	-
UG2074	Signal Base Double	2400mm	1120mm	700mm	-
UG2150	Downer Pit 1000mm	1140 dia	1140 dia	550mm	1080 dia
UG2075	Round Pit 1000mm	1140 dia	1140 dia	1215mm	1080 dia
UG2550	Square to Round Pit	700mm	550mm	1115mm	650mm x 500mm
UG2400	Lid to suit UG2550	650 mm	500 mm	90 mm	-





Railway Cable Tray-Lid UG2072-UG2071



Railway Single Signal Base UG2073



Railway Double Signal Base UG2074



Downer Pit 1000mm UG2150



Railway Pit 1000mm UG2075



Square to Round Pit-Lid UG2550-UG2400

^{*} All dimensions are nominal, for precise dimensions a detailed drawing should be requested

Water Tanks Small

Product Features

Linpac manufacture an extensive range of small freestanding tanks manufactured under the ISO 9001- 2000 quality system. Moulded in UV stabilised food grade polyethylene, complete with hygienic white interior, these one piece moulded tanks are ideal for water and food products. These tanks come standard with a 25mm BSP outlet at the base of the side wall and a 50mm overflow. The specialised filtration system isolates particles down to 1/100 th of a millimetre and are fitted as standard. A 200mm long filter bag is supplied for tanks up to 2000 litres and 360mm filter bag for the larger volumes. The filter housings, outlet and overflow are also situated at different positions, please refer to the locations diagram below.

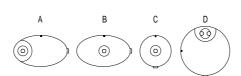
Dimensions

Code	Capacity	Diameter	Height	Width	Length	Location
TA1420(o)	340Lt	-	650 mm	660mm	1200 mm	Α
TA1421(o)	450Lt	-	960 mm	660 mm	1200mm	В
TA1424(o)	600Lt	-	1170 mm	660mm	1200 mm	В
TA1422	600Lt	840 mm	1520 mm	-	-	С
TA1427	1100Lt	1060 mm	1720 mm	-	-	С
TA1423	1300Lt	1100mm	1680 mm	-	-	С
TA1425	2000Lt	1300mm	1870 mm	-	-	D
TA1428	3300Lt	1580mm	2010 mm	-	-	D
TA1412(s)	4500Lt	2160mm	1500 mm	-	-	D
TA1413	4500Lt	1830 mm	1950 mm	-	-	D

(o) Oval (s) Squat Tank * All dimensions are nominal, for precise dimensions a detailed drawing should be requested

Filter Locations

- Outlet
- Overflow
- O Inlet



Small Tank Fittings







25mm Outlet

Outlet Tap

50mm Overflow

Tank Stands



- Standard tank stand to suit TA1422 (shown)
- Oval tank stands are also available to suit TA1421 and TA1424

ø200mm Filter System



- · Colour matched filter housing.
- The filter housing lid has a 50mm knockout inlet and easily removable lid.
- Easily maintained leaf strainer.
- The final filter, filters foreign objects down to 10 micron and is designed to easily lift out for cleaning.



TANKMASTA[™]

Water Tanks Large

Product Features

The large TANKMASTA™ range offers circular tanks up to a massive 45000 litres capacity. Made from food grade UV stabilised polyethylene in a range of colours that match the latest roofing schemes. The pure white interior increases the opacity to sunlight preventing the growth of algae.

The polyethylene tanks offer excellent resistance to impact and require minimum site preparation. The moulded polyethylene strainer housings offer the ability to utilise two 90mm inlet positions. The new tank designs offer self supporting roof profiles that provide additional strength to the roof of the tank. "TANKMASTA™ leads the way in water storage"

Dimensions

Code	Capacity	Diameter	Height	Filter Bag	
TA1414	5600Lt	1900 mm	2400 mm	350 mm	
TA1415(s)	5900Lt	2450mm	1570 mm	350 mm	
TA1402(s)	10000Lt	3100mm	1640 mm	350 mm	
TA1403	12000Lt	2600 mm	2650 mm	1100 mm	
TA1404	16200Lt	2960 mm	2750 mm	1100 mm	
TA1407	22800Lt	3630 mm	2500 mm	1100 mm	
TA1405	25000Lt	3670 mm	2750mm	1100mm	
TA1406	27000Lt	3650 mm	3100 mm	1100 mm	
TA1408	35000Lt	4560 mm	2560 mm	1100 mm	
TA1410	45000Lt	4560 mm	3100mm	1100 mm	

(s) Squat Tank * All dimensions are nominal, for precise dimensions a detailed drawing should be requested

Standard Colour Range



Large Tank Fittings







38mm Outlet

B

Brass Gate Valve



90mm Meshed Overflow

ø 360mm Filter System



- Colour matched filter housing.
- Two 90mm inlet positions in filter housing.
- 38mm Outlet and 38mm Gate or Ball
 valve
- Filter/Strainer, Outlet, Gate or Ball valve and 90mm Overflow included.
- Other fittings available on request e.g fire hose adaptors.
- Filter bag can be removed for cleaning.



Underground Tanks & Rural Products

Septic Tank Features

The 3060 litre septic tank is pre-assembled before delivery including the internal baffle dividing the tank into 2/3 / 1/3 compartments as per Australian Standard AS1546.1. This septic tank is designed, manufactured and approved to AS/NZS 1546.1 and is a Certified Product with Licence number 20051. Linpac Rotational Mouldings manufacturing plants are certified to Quality Assurance ISO9001.

Septic Tank Dimensions

Code	Capacity	Diameter	Base Diameter	Height
ST1465	3060Lt	1950 mm	1600 mm	1985mm

^{*} All dimensions are nominal, for precise dimensions a detailed drawing should be requested

Underground Tank Features

Linpac Tankmasta offers a range of underground tanks from 1000 to 7500 litres in capacity. The 2000 litre tank TA2002 has a flat bottom to minimise the required excavation depth whilst all other tanks are a reinforced barrel configuration. Each tank has a riser chamber with a screw or hinge lid. The 2000 litre tank has an inbuilt filtration screen inside the riser to remove debris from the incoming stormwater. Separate filter pits are also available.

All underground tanks can be fitted with the Aquasource Remote mains water by pass system and a submersible pump for the automatic use of the harvested rainwater for flushing toilets and sprinkling gardens. If there is no rainwater available in the tank or in the event of power failure the Aquasource automatically switches to mains water so a water supply is always connected. These underground tanks are ideal for retention / detention or buffering of stormwater as generally required by local government authorities and then re-use of that water.



Code	Capacity	Length	Width	Height	Lid Aperture
TA2003	1000Lt	1529 mm	975 <i>mm</i>	1019mm	410 mm
TA2004	1500Lt	1600 mm	1150mm	1213mm	410 mm
TA2002	2000Lt	3070 mm	1700 mm	1000 mm	530mm
TA2009	2000Lt	2350 mm	1230 mm	1360 mm	470mm
TA2005	2500Lt	2072 mm	1479 mm	1464 mm	410 mm
TA2006	3000Lt	2355 mm	1520mm	1650 mm	470 mm
TA2007	5000Lt	2200 mm	2055mm	2185mm	470 mm
TA2008	7500Lt	2840 mm	2160mm	2270 mm	550 mm

^{*} All dimensions are nominal, for precise dimensions a detailed drawing should be requested

Trough Dimensions

Code	Capacity	Diameter	Length	Width	Height
AG1036	1365Lt	1830 <i>mm</i>	-	-	600 mm
AG1037	1365Lt	2480mm	-	-	320 mm
AG1038	3400Lt	2950 mm	-	-	490 mm
AG1039	3720Lt	3600 mm	-	-	380 mm
AG1060	200Lt	-	1500 mm	610 mm	375mm
AG1061	400Lt	-	2700 mm	610 mm	375mm
AG1062	600Lt	-	3900 mm	610 mm	375mm

^{*} All dimensions are nominal, for precise dimensions a detailed drawing should be requested



3060Lt Septic Tank ST1465



2000Lt Underground Tank TA2002



5000Lt Underground Tank TA2007



1365Lt Trough AG1036

Rural Products

Headwall	Headwall & Box Culvert Dimensions							
Code	Description	Collar	Length	Width	Height			
IN4620	Headwall	315 mm ID	650 mm	1600 mm	650 mm			
IN4621	Headwall	300 mm ID	650 mm	1600 mm	650 mm			
IN4603	Box Culvert	-	2100 mm	600 mm	600 mm			

^{*} All dimensions are nominal, for precise dimensions a detailed drawing should be requested

Molasses Lick Dimensions

Code	Capacity	Diameter	Length	Width	Height
TA1448	440Lt	-	1100 mm	785 mm	620mm
TA1449	1360Lt	1950 mm	-	-	865 mm

^{*} All dimensions are nominal, for precise dimensions a detailed drawing should be requested

Cup & Saucer Dimensions

Code	Total Capacity	Trough Diameter	Tank Diameter	Trough Height	Total Height
CS1100	4200Lt	2440mm	1580mm	320 mm	2010 mm
CS1110	6200Lt	2440mm	1900 mm	320 mm	2400 mm
CS1111	7780Lt	3050 mm	1900 mm	490 mm	2400 mm
CS1120	17400Lt	3660 mm	2960mm	390 mm	2750 mm

^{*} All dimensions are nominal, for precise dimensions a detailed drawing should be requested

Rural Products

Complimenting the broad Tankmasta range of water storage tanks are the Rural products covering troughs, molasses tanks and licks, cup and saucers, spray / transporter tanks and culvert headwalls. All these products come in a range of sizes and are available through the wide Tankmasta Rural Dealer network. For further information call 1800 658 265.

Headwall Features

The headwall features a separate collar which in turn can be supplied in sizes to suit the full range of plastic and concrete pipes. This enables the headwall to be fitted to a new pipe in a new installation or can be retrofitted to an existing pipe in the ground. The headwall has peg down holes for positioning and can be ballasted with water fill.

The 600mm box culvert can be used as an open culvert or can have the ribbed half pipe added as a cover to stop water evaporation. The culvert and half pipe are welded in place by electrofusion. Ideal for upgrade of open irrigation channels.

Cup & Saucer Features

This range features various capacities and trough heights suitable for cattle or sheep. The products are available in the normal Tankmasta colour range and float valves and fittings are included.



Molasses Lick (2 wheel) TA1448



Molasses Lick (4 wheel) TA1449



Cup & Saucer CS111



200Lt Long Trough AG1060



Box Culvert IN4603



Headwall & Collar IN4620

Retail Garden

Product Features

Now it's even easier to bring nature indoors with a Plantmasta Planter Pot from LINPAC. With eleven different sizes and styles to choose from, and a range of fabulous colours, there's bound to be a Plantmasta Planter Pot that is just right for everyone. Plantmasta Planter Pots are perfect both indoors or outside and, best of all, you'll be pleasantly surprised by our competitive prices.

Our rotationally moulded Plantmasta Planter Pots are available in a great range of styles and colours that promise to enhance any decor. Whether it's terracotta, green, black, charcoal, light grey or sand that your customer is looking for, talk to us first.

We have Plantmasta Planter Pots ideal for desktops, foyers or any other indoor or outdoor area. You can choose between vases, troughs, squares, bowls, cylinders or pedestals - all in a range of sizes to suit your customers' needs.

Even our largest Plantmasta Planter Pots are easily moved around due to the use of a special light weight polymer. Our terracotta-style pots have a solid chunky look that's right for todays lifestyle - without the weight of their clay counterparts.



1140mm Trough Planter

Dimensions	3				
Code	Style	Height	Length	Width	Diameter
NP4003	Vase	640 mm	-	-	750 mm
NP4002	Vase	460 mm	-	-	510mm
NP4001	Vase	360 m	-	-	430 mm
NP4020	Square	420 mm	460 mm	460 mm	-
NP4011	Trough	420 mm	1140mm	490 mm	-
NP4010	Trough	290 mm	970 <i>mm</i>	390 mm	-
NP4022	Mediterranean	330 mm	380 mm	380 mm	-
NP4021	Mediterranean	200 mm	230mm	230 mm	-
NP4050	Pedestal	700 mm	-	-	295mm
NP4030	Urn	190 mm	-	-	430 mm
NP4040	Cylinder	160 mm	-	-	455 mm

^{*} All dimensions are nominal, for precise dimensions a detailed drawing should be requested



750mm Vase Planter NP4003



1140mm Trough Planter NP4011



700mm Pedestal Planter NP4050

Retail Garden

Features

Plantmasta Planter Pots are virtually unbreakable. They're not affected by water or plant chemicals, they don't chip or leak, and they've been UV stabilised for longer life. We're so confident of our product that we issue a standard ten year guarantee against chipping, cracking and breakage in normal use.

It's easy to drill holes in a Plantmasta Planter Pot for water drainage. What's more, Plantmasta is fully-compatible with all leading self watering systems.

Planter Pots Standard Colours





510mm Vase Planter NP4002



430mm Vase Planter NP4001



Green

460mm Square Planter NP4020



970mm Trough Planter NP4010



380mm Mediterranean Planter NP4022



230mm Mediterranean Planter NP4021



430mm Urn Planter NP4030



455mm Cylinder Planter NP4040



Custom Moulding

CAD Design Facilities

Your needs are the driving force in our product development. At Linpac, we offer the ability to turn good ideas into great products. It is the customer who determines what we develop, what we produce and ultimately what we sell. The development of a partnership with our customers forms the basis for creating a new product. Custom moulding is the result!

At Linpac we have the ability to take an idea and turn it into a finished product utilising the rotational moulding process. To assist our customers, Linpac offers the latest design and moulding technology with the capability of producing parts that range from 2 litres up to 45,000 litres. Rotational moulding is an incredibly versatile process that can produce products that vary in size, shape and structure.

Materials that are just as diverse, all the colours of a rainbow, cost effective tooling and the ability to produce economically small production runs gives Linpac the means to produce what you need, on time and within budget. So where do you go from here... simply call our office and the Linpac staff will take you from start to finish. Together we will create something special.



Inhouse Design Facility

Photograph of Linpac Rotational Mouldings Pty.Ltd Design department



Automotive Componentry

ADI Ventilation ducts and cabin covers are rotationally moulded in Linear medium density polyethylene incorporating brass insert attachment points and trimmed to tolerance. Both fully enclosed mouldings and open surfaces with a high cosmetic finish can be produced with this process. Tooling has been produced from cast aluminium with a textured finish.

ADI Auto parts

Photograph courtesy of Australian Defence Industries

Commercial Products

Traveldock is a Portable floatation module that combines buoyancy, strength and aesthetics as a hollow one piece fully enclosed moulding. With built in carry handles, reinforced support mounts and heavily ribbed upper deck with embossed logo,



Marine Products

Marine applications are ideal for rotational moulding. Low volumes, specialised profiles, Light weight, corrosion resistance and cosmetic surface finishes are features that are highlighted in the hollow seat shell shown above.

Bucket Seat

Photograph courtesy of Sant Marine

Rotational Moulding Process

The Moulding Process

The rotational moulding process offers a range of advantages to the designer, including uniform or variable wall thickness, strong outside corners, variety of finishes and colours and virtually stress free mouldings. The simple moulding process also allows for low cost tooling without the need for an internal core as well as offering a short lead time. It is possible to load many moulds on the same arm of the machine to offer better output and reduce production cost.

- (1) Powdered resin is introduced to the mould. The mould is placed into a heated environment.
- (2) It is then rotated biaxially, ensuring even distribution of the material within the mould.
- (3) The mould enters the cooling cycle. While still rotating air and water are applied to the outside of the hot mould. The internal resin solidifies as the mould is cooled.
- (4) Once cooled the mould is opened and the part is removed. The product is now ready to be fitted out in our Secondary Operations facility if required.

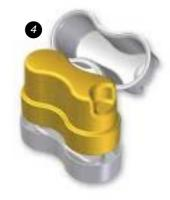


Typical multi arm carousel rotational moulding machine, showing oven, cooling chamber and loading / unloading area.









Mold-in Graphics™

To complete the finish of the moulding there are several options to promote the corporate image, brand or to provide simple instructions. They can be moulded in an embossed image (by use of an engraved plate inside the mould), an adhesive label or applied as a Mold-in Graphic™.

Mold-in Graphics ™ or MIG's. are literally labels made from resin that are moulded onto the surface of the product during manufacture and becomes an integral part of the product. The result is a graphic that is impervious to chemicals and solvents and can withstand the effects of pressure washing. They will not fade and are UV resistant.



Standard Colour Range

Linpac Rotational Mouldings offer both a range of different resins and a variety of standard colours to suit almost any application. Depending on the environment, structural cost and cosmetic requirements we can assist you with that critical selection. Below is the spectrum of colours ranging from solid one colour materials to stone effect options.



Chemical Resistance

Coa	le	Med Density 21℃	Polyethylene 50°C	Со	de	Med Density 21℃	Polyethylene 50°C
Α	Acetic Acid (60%)	cetic Acid (60%)		Α	Inks		
	Alums (all types)				Magnesium		
	Ammonia (100% dry gas)				Hydroxide (9sat'd)		
	Ammonium Hydroxide			Α	Methyl Alcohol (100%)		
BP	Amyl Acetate (100%)				Milk		
AP	Amyl Alcohol (100%)			Р	Mineral Oils		
Р	Amyl Chloride (100%)				Molasses		
ВP	Aromatic Hydrocarbons			0	Nitric Acid (70%)		
	Barium Hydroxide			0	Nitric Acid (95-98%)		
ВP	Benzene				Planting Solutions		
	Brine			Α	Brass		
0	Bromide (liquid)			Α	Cadmium		
В	Butter			Α	Copper		
	Calcium Hydroxide (conc)			Α	Gold		
	Calcium Hypochlorite			Α	Lead		
	(Bleach solution)			Α	Nickel		
BP	Camphor Oil			Α	Silver		
	Carbon Dioxide (all conc)			Α	Tin		
Α	Caster Oil (conc)			Α	Zinc		
ВP	Chloroform				Potassium Dioxide (conc)		
Α	Cider			Α	n-Propyl Alcohol		
Α	Citric Acid (sat'd)				Sea Water		
Α	Cola Concentrates			Α	Shortening		
Α	Detergents, Synthetic			Α	Soap Solution (any conc)		
	Developers, Photo				Sodium Hydroxide (conc)		
Α	Emulsions, Photo				Sodium Hypochlorite		
Α	Ethyl Alcohol (100%)			Α	Starch Solution (sat'd)		
	Ferric Chloride (sat'd)			Α	Stearic Acid (100%)		
	Ferric Nitrate (sat'd)			0	Sulphuric Acid (70%)		
Α	Fish Solubles			0	Sulphuric Acid (80%)		
	Fluosilicic Acid (conc)				Sulphurous Acid		
	Formic Acid (all conc)			P	Turpentine		
В	Fruit Pulp				Urea (0-30%)		
BP	Gasoline			Α	Vegetable Oils		
	Glucose				Vinegar		
	Hydrochloric Acid				Water		
	(all conc)			В	Wines		
	Hydrofluoric Acid (60%)						

This table is an initial guide only. Please contact our sales department for further inquiries on 1300 366 685 concerning the suitability of your particular application.

- O Oxidiser P Plasticizer
- Resistant Variable Resistance Not Resistant
- B Suspected stress crack agent A Known stress crack agent

Material Specifications

The table above offers the chemical resistance of Linear Medium Density Polyethylene for a range of products at 2 different temperatures. More detailed charts are available on request. Please ensure that all components are compatible with the contents of the container.

Linpac Rotational Mouldings Pty Ltd shall not accept liability of any kind arising out of misuse of the product or use for any other purpose than its intended use as contained herein. All information supplied in this brochure was correct at time of printing. Linpac Rotational Mouldings Pty Ltd reserves the right to change specifications, colours and designs without further notice.

Terms & Conditions

By accepting delivery, the purchaser agrees to the supplying of products by Linpac Rotational Mouldings on these terms and conditions which subject to legislation shall constitute the agreement between the parties to the exclusion of any purchase order, conditions or other documents submitted by the purchaser.

(1)Prices and Payment

Prices published in the Linpac Rotational Mouldings current price list are recommended prices only and are subject to change without notice. Unless otherwise stated, payment terms are thirty days from the end of month in which the goods are purchased. Purchased discounts (if any) will be allowed at the rates agreed in writing between Linpac Rotational Mouldings and the customer.

(2) Quotations

. Unless previously withdrawn, quotations given by Linpac Rotational Mouldings may be accepted only within the period stated or, where no period is stated, within sixty days of the quotation date.

(3)GST

Unless otherwise stated all product prices quoted by Linpac Rotational Mouldings are net, exclusive of GST. Linpac Rotational Mouldings will include GST in accordance with rulings in force at the time of invoicing. Invoices will also meet the requirements of those rulings.

(4)Cancellation & Returns

Orders may be cancelled by the purchaser only with the written consent of Linpac Rotational Mouldings and on terms, which will indemnify Linpac Rotational Mouldings against any loss. Products returned for credit must be returned to Linpac Rotational Mouldings with packing slip and invoice number within 14 days of original delivery. Goods will only be accepted for credit if they have returned undamaged and free into our warehouse within 14 days. Goods manufactured to customers specifications will not be accepted for credit.

(5)Storage

Linpac Rotational Mouldings reserves the right to make a reasonable charge for storage if delivery instructions are not provided by the purchaser within 14 days of a request by Linpac Rotational Mouldings for such information.

(6)Delivery

The delivery times made known to the purchaser are estimates only and Linpac Rotational Mouldings shall not be liable for late delivery or non-delivery. Under no circumstance shall Linpac Rotational Mouldings be liable for any loss, damage or delay occasioned to the purchaser for non-delivery or late installation of the products. Unless otherwise stated, published prices are F.O.B. ex Melbourne.

(7)Loss or Damage in Transit

Linpac Rotational Mouldings is not responsible for any loss or damage to products in transit or thereafter. Linpac Rotational Mouldings render the purchase such assistance as may be necessary to press claims on carriers provided the purchaser shall notify Linpac Rotational Mouldings and the carrier in writing immediately loss or damage is discovered on receipt of products and shall lodge a claim on the carrier within 3 days of the receipt of the products or in the case of non delivery within 3 days of the date when delivery was due.

(8) Rights in Relation to Products

Until products are fully paid Linpac Rotational Mouldings shall: (i)retain ownership of the products(ii)have the unrestricted right to enter the purchaser's premises (or premises of any associated company or agent where the products are located) without liability for trespass or any resulting damage and re-take possession of the products; and (iii)be entitled to keep or re-sell any products so re-possessed. If products are re-sold, or products manufactured using the products, are sold by the purchaser and Linpac Rotational Mouldings has not been paid for the products, the purchaser shall hold the proceeds of any such sale as represents the invoice price of the products sold or used in the manufacture of the products sold on trusts for Linpac Rotational Mouldings and shall deposit such proceeds in a separate identifiable account and shall pay such amount to Linpac Rotational Mouldings including its entitlement to maintain an action against the purchaser for the purchase price of the products.

(9)Performance and Description

All Products to be supplied by Linpac Rotational Mouldings shall be as described on the purchase order which description shall prevail over all other descriptions, including any purchaser's specification or enquiry. Any performance figures given by Linpac Rotational Mouldings are estimates only. Linpac Rotational Mouldings shall be under no liability for damages for failure to attain such figures unless specifically guaranteed in writing and any such written guarantee shall be subject to the recognised tolerances applicable to such figures. Advice given by Linpac Rotational Mouldings whether in relation to its own products or third party products, however communicated is given in good faith but any liability deriving from that advice will be limited in accordance with Clause 11 of these terms and conditions. The purchaser must ensure the products are suitable for the purposes they are proposed to be used for.

(10)Warranty

(i)Linpac Rotational Mouldings agrees in respect of products it manufactures to make good any defects by repairing the same or at Linpac Rotational Mouldings option replacement or payment of an amount equal to the cost or repair or replacement, within a period not exceeding 12 months after the products have been dispatched, provided that: (a)defects have arisen solely from faulty material or workmanship; (b)the products have not been subjected to maltreatment, or interference; (c)the failune or defect has not been the result of inattention by the purchaser; (d)instruction specified for the products have been strictly complied with and the products have been used or operated on the conditions and for the purposes specified; (e)other products or accessories used by the purchaser in conjunction with the products are manufactured by or approved by Linpac Rotational Mouldings; (flany seals which are on the products remain unbroken; and (g)the defective parts are promptly returned at no charge to Linpac Rotational Mouldings. (ii)In the case of products not manufactured by Linpac Rotational Mouldings the guarantee of the manufacturer thereof shall be accepted by the purchaser and is the only guar- antee given to the purchaser in respect of the products (iii) The above warranties are in addition to the benefit of all implied conditions and warranties in favour of and remedies of the purchaser under or pur- suant of statue or common law, the operation of which cannot be excluded. (iv)Except as provided above, all representation, express and implied warranties, guarantees and conditions as to merchantability, denote or suitability and fitness of the products for any purposes, whether as to design, assembly, installation, materials, workmanship or otherwise are expressly excluded. (v)Linpac Rotational Mouldings in the case of supply of products to repair of the replacement of or payment for, the products in accordance with the conditions in clause 11 (i) and in the case of services to the resulpply of the service or an eq

(11)Advertising

The purchaser acknowledges that it shall not on sell, or dispose of or advertise the sale or disposal of the products purchased by it without first obtaining the consent in writing of Linpac Rotational Mouldings. The purchaser indemnifies Linpac Rotational Mouldings against any liability, loss, claim, expense or demand arising from any false, misleading, deceptive or untrue representation or statement made by the purchaser to any person concerning the products.

(12)Force Maieure

If Linpac Rotational Mouldings is unable to perform in whole or in part any obligation under this agreement by reason of any fact, circumstance or matter beyond the reasonable control of Linpac Rotational Mouldings, including strikes, lock outs, raw material shortages, accidents or breakdowns of plant or equipment. Linpac Rotational Mouldings shall be relieved of those obligations to the extent and for the period that it is so unable to perform and shall not be liable to any party in respect of such inability.

(13)Further Dealing

Unless otherwise agreed to in writing, the terms and conditions applying herein apply to all agreements for the supply of products and services by Linpac Rotational Mouldings to the purchaser.

(14)Entire Agreement

The above terms and conditions represent the entire agreement between Linpac Rotational Mouldings and the purchaser with respect to the products and services supplied hereunder and the agreement cannot be modified except by a new written contract executed by both Linpac Rotational Mouldings and the Purchaser.

(15)Place of Contract - Governing Law

This agreement is made in Victoria and the conditions of supply shall be governed and construed in accordance with the laws in force in Victoria.